

KAKINADA – 533 003, Andhra Pradesh, India

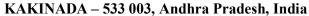
CIVIL ENGINEERING (R23- IInd YEAR COURSE STRUCTURE & SYLLABUS)

B.Tech II Year I Semester

S.No.	Category	Title	L	T	P	Credits
1	BS	Numerical Techniques And Statistical Methods	3	0	0	3
2	HSMC	Universal human values – understanding harmony and Ethical human conduct	2	1	0	3
3	Engineering Science	Surveying	3	0	0	3
4	Professional Core	Strength of Materials	3	0	0	3
5	Professional Core	Fluid Mechanics	3	0	0	3
6	Professional Core	Surveying Lab	0	0	3	1.5
7	Professional Core	Strength of Materials Lab	0	0	3	1.5
8	Skill Enhancement Course	Building Planning and Drawing	0	1	2	2
	Tot	14	2	8	20	
9	Audit Course	Environmental Science	2	0	0	-

B.Tech II Year II Semester

S.No.	Category	Title	L	T	P	Credits
1	Management Course-I	Managerial Economics and Financial Analysis	2	0	0	2
2	Engineering Science / Basic Science	Engineering Geology	3	0	0	3
3	Professional Core	Concrete Technology	3	0	0	3
4	Professional Core	Structural Analysis	3	0	0	3
5	Professional Core	Hydraulics &Hydraulic Machinery	3	0	0	3
6	Professional Core	Concrete Technology Lab	0	0	3	1.5
7	Professional Core	Engineering Geologylab	0	0	3	1.5
8	Skill Enhancement course	Remote Sensing &Geographical Information Systems	0	1	2	2
9	Engineering Science	Design Thinking & Innovation	1	0	2	2
	Total		15	1	10	21
10	Mandatory course	Building materials and Construction	3	0	0	-
	Mandatory Community Serv	vice Project Internship of 08 summer vacation	we	eks du	ration d	uring





II Year I Semester

L	T	P	C
3	0	0	3

NUMERICAL TECHNIQUES AND STATISTICAL METHODS

Course Objectives:

- To elucidate the different numerical methods to solve nonlinear algebraic equations
- To disseminate the use of different numerical techniques for carrying out numerical integration.
- To familiarize the students with the foundations of probability and statistical methods.
- To equip the students to solve application problems in their disciplines.

Course Outcomes:

- 1. Evaluate the approximate roots of polynomial and transcendental equations by different algorithms. Apply Newton's forward & backward interpolation and Lagrange's formulae for equal and unequal intervals (L3)
- 2. Apply numerical integral techniques to different Engineering problems. Apply different algorithms for approximating the solutions of ordinary differential equations with initial conditions to its analytical computations (L3)
- 3. Apply discrete and continuous probability distributions (L3)
- 4. Design the components of a classical hypothesis test (L6)
- 5. Infer the statistical inferential methods based on small and large sampling tests (L4)

UNIT – I: Iterative Methods:

Introduction – Solutions of algebraic and transcendental equations: Bisection method – Secant method – Method of false position – Iteration method – Newton-Raphson method (One variable and simultaneous Equations)

Interpolation: Newton's forward and backward formulae for interpolation – Interpolation with unequal intervals – Lagrange's interpolation formula

UNIT – II: Numerical integration, Solution of ordinary differential equations with initial conditions:

Trapezoidal rule– Simpson's 1/3rd and 3/8th rule– Solution of initial value problems by Taylor's series– Picard's method of successive approximations– Euler's method –Runge-Kutta method (second and fourth order) – Milne's Predictor and Corrector Method.

UNIT – III: Probability and Distributions:

Baye's theorem – Random variables – Discrete and Continuous random variables – Distribution functions – Probability mass function, Probability density function and Cumulative distribution functions – Mathematical Expectation and Variance – Binomial, Poisson, Uniform and Normal distributions.



KAKINADA - 533 003, Andhra Pradesh, India

CIVIL ENGINEERING (R23- IInd COURSE STRUCTURE & SYLLABUS)

UNIT – IV: Sampling Theory:

Introduction – Population and Samples – Sampling distribution of Means and Variance (definition only) –Point and Interval estimations – Maximum error of estimate – Central limit theorem (without proof) – Estimation using t, χ^2 and F-distributions.

UNIT – V: Tests of Hypothesis:

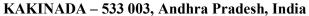
Introduction – Hypothesis – Null and Alternative Hypothesis – Type I and Type II errors – Level of significance – One tail and two-tail tests – Test of significance for large samples and Small Samples: Single and difference means – Single and two proportions – Student's t- test, F-test, χ^2 -test.

Textbooks:

- 1. B. S. Grewal, Higher Engineering Mathematics, 44th Edition, Khanna Publishers.
- 2. Miller and Freund's, Probability and Statistics for Engineers, 7/e, Pearson, 2008.

Reference Books:

- 1. Steven C. Chapra, Applied Numerical Methods with MATLAB for Engineering and Science, Tata Mc. Graw Hill Education.
- 2. M. K. Jain, S.R.K. Iyengar and R.K. Jain, Numerical Methods for Scientific and Engineering Computation, New Age International Publications.
- **3.** Lawrence Turyn, Advanced Engineering Mathematics, CRC Press.
- **4. S. C. Gupta and V.K. Kapoor**, Fundamentals of Mathematical Statistics, 11/e, Sultan Chand & Sons Publications, 2012.
- **5. Shron L. Myers, Keying Ye, Ronald E Walpole,** Probability and Statistics Engineers and the Scientists, 8th Edition, Pearson 2007.
- **6. Jay I. Devore,** Probability and Statistics for Engineering and the Sciences, 8th Edition, Cengage.





II Year I Semester

L	T	P	C
2	1	0	3

UNIVERSAL HUMAN VALUES – UNDERSTANDING HARMONY AND ETHICAL HUMAN CONDUCT

Course Objectives:

- To help the students appreciate the essential complementary between 'VALUES' and 'SKILLS' to ensure sustained happiness and prosperity which are the core aspirations of all human beings.
- To facilitate the development of a Holistic perspective among students towards life and profession as well as towards happiness and prosperity based on a correct understanding of the Human reality and the rest of existence. Such holistic perspective forms the basis of Universal Human Values and movement towards value-based living in a natural way.
- To highlight plausible implications of such a Holistic understanding in terms of ethical human conduct, trustful and mutually fulfilling human behaviour and mutually enriching interaction with Nature.

Course Outcomes:

- Define the terms like Natural Acceptance, Happiness and Prosperity (L1, L2)
- Identify one's self, and one's surroundings (family, society nature) (L1, L2)
- Apply what they have learnt to their own self in different day-to-day settings in real life (L3)
- Relate human values with human relationship and human society. (L4)
- Justify the need for universal human values and harmonious existence (L5)
- Develop as socially and ecologically responsible engineers (L3, L6)

Course Topics

The course has 28 lectures and 14 tutorials in 5 modules. The lectures and tutorials are of 1-hour duration. Tutorial sessions are to be used to explore and practice what has been proposed during the lecture sessions.

The Teacher's Manual provides the outline for lectures as well as practice sessions. The teacher is expected to present the issues to be discussed as propositions and encourage the students to have a dialogue.

UNIT I Introduction to Value Education (6 lectures and 3 tutorials for practice session)

Lecture 1: Right Understanding, Relationship and Physical Facility (Holistic Development and the Role of Education)

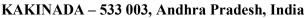
Lecture 2: Understanding Value Education

Tutorial 1: Practice Session PS1 Sharing about Oneself

Lecture 3: self-exploration as the Process for Value Education

Lecture4: Continuous Happiness and Prosperity – the Basic Human Aspirations

Tutorial 2: Practice Session PS2 Exploring Human Consciousness



CIVIL ENGI

CIVIL ENGINEERING (R23- IInd COURSE STRUCTURE & SYLLABUS)

Lecture 5: Happiness and Prosperity – Current Scenario

Lecture 6: Method to Fulfill the Basic Human Aspirations

Tutorial 3: Practice Session PS3 Exploring Natural Acceptance

UNIT II Harmony in the Human Being (6 lectures and 3 tutorials for practice session)

Lecture 7: Understanding Human being as the Co-existence of the self and the body.

Lecture 8: Distinguishing between the Needs of the self and the body

Tutorial 4: Practice Session PS4 Exploring the difference of Needs of self and body.

Lecture 9: The body as an Instrument of the self

Lecture 10: Understanding Harmony in the self

Tutorial 5: Practice Session PS5 Exploring Sources of Imagination in the self

Lecture 11: Harmony of the self with the body

Lecture 12: Programme to ensure self-regulation and Health

Tutorial 6: Practice Session PS6 Exploring Harmony of self with the body

UNIT III Harmony in the Family and Society (6 lectures and 3 tutorials for practice session)

Lecture 13: Harmony in the Family – the Basic Unit of Human Interaction

Lecture 14: 'Trust' – the Foundational Value in Relationship

Tutorial 7: Practice Session PS7 Exploring the Feeling of Trust

Lecture 15: 'Respect' – as the Right Evaluation

Tutorial 8: Practice Session PS8 Exploring the Feeling of Respect

Lecture 16: Other Feelings, Justice in Human-to-Human Relationship

Lecture 17: Understanding Harmony in the Society

Lecture 18: Vision for the Universal Human Order

Tutorial 9: Practice Session PS9 Exploring Systems to fulfil Human Goal

UNIT IV Harmony in the Nature/Existence (4 lectures and 2 tutorials for practice session)

Lecture 19: Understanding Harmony in the Nature

Lecture 20: Interconnectedness, self-regulation and Mutual Fulfilment among the Four Orders of Nature

Tutorial 10: Practice Session PS10 Exploring the Four Orders of Nature

Lecture 21: Realizing Existence as Co-existence at All Levels

Lecture 22: The Holistic Perception of Harmony in Existence

Tutorial 11: Practice Session PS11 Exploring Co-existence in Existence.

UNIT V Implications of the Holistic Understanding – a Look at Professional Ethics (6 lectures and 3 tutorials for practice session)

Lecture 23: Natural Acceptance of Human Values

Lecture 24: Definitiveness of (Ethical) Human Conduct

Tutorial 12: Practice Session PS12 Exploring Ethical Human Conduct

Lecture 25: A Basis for Humanistic Education, Humanistic Constitution and Universal Human Order

Lecture 26: Competence in Professional Ethics

Tutorial 13: Practice Session PS13 Exploring Humanistic Models in Education Lecture 27: Holistic Technologies, Production Systems and Management Models-Typical Case Studies

5



KAKINADA - 533 003, Andhra Pradesh, India

CIVIL ENGINEERING (R23- IInd COURSE STRUCTURE & SYLLABUS)

Lecture 28: Strategies for Transition towards Value-based Life and Profession Tutorial 14: Practice Session PS14 Exploring Steps of Transition towards Universal Human Order

Practice Sessions for UNIT I – Introduction to Value Education

PS1 Sharing about Oneself

PS2 Exploring Human Consciousness

PS3 Exploring Natural Acceptance

Practice Sessions for UNIT II – Harmony in the Human Being

PS4 Exploring the difference of Needs of self and body

PS5 Exploring Sources of Imagination in the self

PS6 Exploring Harmony of self with the body

Practice Sessions for UNIT III – Harmony in the Family and Society

PS7 Exploring the Feeling of Trust

PS8 Exploring the Feeling of Respect

PS9 Exploring Systems to fulfil Human Goal

Practice Sessions for UNIT IV – Harmony in the Nature (Existence)

PS10 Exploring the Four Orders of Nature

PS11 Exploring Co-existence in Existence

Practice Sessions for UNIT V – Implications of the Holistic Understanding – a Look at Professional Ethics

PS12 Exploring Ethical Human Conduct

PS13 Exploring Humanistic Models in Education

PS14 Exploring Steps of Transition towards Universal Human Order

READINGS:

Textbook and Teachers Manual

a. The Textbook

R R Gaur, R Asthana, G P Bagaria, A Foundation Course in Human Values and Professional Ethics, 2nd Revised Edition, Excel Books, New Delhi, 2019. ISBN 978-93-87034-47-1

b. The Teacher's Manual

R R Gaur, R Asthana, G P Bagaria, *Teachers' Manual for A Foundation Course in Human Values and Professional Ethics*, 2nd Revised Edition, Excel Books, New Delhi, 2019. ISBN 978-93-87034-53-2

Reference Books

- 1. Jeevan Vidya: EkParichaya, A Nagaraj, Jeevan Vidya Prakashan, Amarkantak, 1999.
- 2. Human Values, A.N. Tripathi, New Age Intl. Publishers, New Delhi, 2004.
- 3. *The Story of Stuff* (Book).
- 4. The Story of My Experiments with Truth by Mohandas Karamchand Gandhi
- 5. Small is Beautiful E. F Schumacher.
- 6. Slow is Beautiful Cecile Andrews
- 7. Economy of Permanence J C Kumarappa
- 8. Bharat Mein Angreji Raj PanditSunderlal
- 9. Rediscovering India by Dharampal

KAKINADA - 533 003, Andhra Pradesh, India

CIVIL ENGINEERING (R23- IInd COURSE STRUCTURE & SYLLABUS)

- 10. Hind Swaraj or Indian Home Rule by Mohandas K. Gandhi
- 11. India Wins Freedom Maulana Abdul Kalam Azad
- 12. Vivekananda Romain Rolland (English)
- 13. Gandhi Romain Rolland (English)

Mode of Conduct:

Lecture hours are to be used for interactive discussion, placing the proposals about the topics at hand and motivating students to reflect, explore and verify them.

Tutorial hours are to be used for practice sessions.

While analyzing and discussing the topic, the faculty mentor's role is in pointing to essential elements to help in sorting them out from the surface elements. In other words, help the students explore the important or critical elements.

In the discussions, particularly during practice sessions (tutorials), the mentor encourages the student to connect with one's own self and do self-observation, self-reflection and selfexploration.

Scenarios may be used to initiate discussion. The student is encouraged to take up "ordinary" situations rather than" extra-ordinary" situations. Such observations and their analyses are shared and discussed with other students and faculty mentor, in a group sitting.

Tutorials (experiments or practical) are important for the course. The difference is that the laboratory is everyday life, and practical are how you behave and work in real life. Depending on the nature of topics, worksheets, home assignment and/or activity are included. The practice sessions (tutorials) would also provide support to a student in performing actions commensurate to his/her beliefs. It is intended that this would lead to development of commitment, namely behaving and working based on basic human values.

It is recommended that this content be placed before the student as it is, in the form of a basic foundation course, without including anything else or excluding any part of this content. Additional content may be offered in separate, higher courses. This course is to be taught by faculty from every teaching department, not exclusively by any one department.

Teacher preparation with a minimum exposure to at least one 8-day Faculty Development Program on Universal Human Values is deemed essential.

Online Resources:

- 1. https://fdp-si.aicte-india.org/UHV-II%20Class%20Notes%20&%20Handouts/UHV%20Handout%201-Introduction%20to%20Value%20Education.pdf
- 2. https://fdp-si.aicte-india.org/UHV-II%20Class%20Notes%20&%20Handouts/UHV%20Handout%202-Harmony%20in%20the%20Human%20Being.pdf
- 3. https://fdp-si.aicte-india.org/UHV-II%20Class%20Notes%20&%20Handouts/UHV%20Handout%203-Harmony%20in%20the%20Family.pdf
- 4. https://fdp-si.aicte-india.org/UHV%201%20Teaching%20Material/D3-S2%20Respect%20July%2023.pdf
- 5. https://fdp-si.aicte-india.org/UHV-II%20Class%20Notes%20&%20Handouts/<u>UHV%20Handout%205-</u> Harmony%20in%20the%20Nature%20and%20Existence.pdf

THENRY TECHNOLOGICAL THE TECHN

JAWAHARLAL NEHRU TECHNOLOGICAL UNIVERSITY KAKINADA

KAKINADA - 533 003, Andhra Pradesh, India

CIVIL ENGINEERING (R23- IInd COURSE STRUCTURE & SYLLABUS)

- 6. https://fdp-si.aicte-india.org/download/FDPTeachingMaterial/3-days%20FDP-SI%20UHV%20Teaching%20Material/Day%203%20Handouts/UHV%203D%20D3-S2A%20Und%20Nature-Existence.pdf
- 7. https://fdp-si.aicte-india.org/UHV%20II%20Teaching%20Material/UHV%20II%20Lecture%2023-25%20Ethics%20v1.pdf
- 8. https://onlinecourses.swayam2.ac.in/aic22 ge23/preview





KAKINADA - 533 003, Andhra Pradesh, India

CIVIL ENGINEERING (R23- IInd COURSE STRUCTURE & SYLLABUS)

II Year – I Semester

L	T	P	C
3	0	0	3

SURVEYING

Course Objectives:

The objective of this course are to:

- 1. Know the principle and methods of surveying and measuring of horizontal and vertical- distances and angles
- 2. Identification of source of errors and rectification methods
- 3. Know surveying principles to determine areas and volumes
- 4. Setting out curves and use modern surveying equipments for accurate results
- 5. Know the basics of Photogrammetry Surveying

Course Outcomes:

Course will enable the student to:

СО	Statement	Blooms level
CO 1	Apply the principle and methods of surveying and measuring of horizontal and vertical- distances and angles	L2
CO 2	Identify the source of errors and rectification methods	L3
CO 3	Apply surveying principles to determine areas and volumes	L2
CO 4	Setting out curves and using modern surveying equipments	L3
CO 5	Apply the basics of Photogrammetry Surveying in field	L4

Course Articulation Matrix:

CO	PO1	PO2	PO3	PO4	PO5	PO6	PO7	PO8	PO9	PO10	PO11	PO12	PSO1	PSO2
CO1	3	3	_	2	1	3	-	3	3	3	-	1	1	1
CO ₂	3	2	-	2	2	2	_	2	2	2	_	2	2	1
CO ₃	3	1	_	1	1	1	-	1	2	2	-	2	3	1
CO4	3	3	_	3	3	1	_	1	1	1	_	2	1	2
CO5	3	1	-	3	3	1	-	1	1	1	-	2	3	2

Syllabus:

UNIT - I

Introduction and Basic Concepts: Introduction, Objectives, classification and principles of surveying, Surveying accessories. Introduction to Compass, leveling and Plane table surveying.

Linear distances- Approximate methods, Direct Methods- Chains- Tapes, ranging, Tape corrections.

Prismatic Compass- Bearings, included angles, Local Attraction, Magnetic Declination, and dip –systems and W.C.B and Q.B systems of locating bearings.



KAKINADA - 533 003, Andhra Pradesh, India

CIVIL ENGINEERING (R23- IInd COURSE STRUCTURE & SYLLABUS)

UNIT - II

Leveling- Types of levels, methods of levelling, and Determination of levels, Effect of Curvature of Earth and Refraction.

Contouring- Characteristics and uses of Contours, methods of contour surveying.

Areas - Determination of areas consisting of irregular boundary and regular boundary.

Volumes -Determination of volume of earth work in cutting and embankments for level section, capacity of reservoirs.

UNIT - III

Theodolite Surveying: Types of Theodolites, temporary adjustments, measurement of horizontal angle by repetition method and reiteration method, measurement of vertical Angle, Trigonometrical leveling when base is accessible and inaccessible.

Traversing: Methods of traversing, traverse computations and adjustments, Introduction to Omitted measurements.

UNIT - IV

Curves: Types of curves and their necessity, elements of simple, compound, reverse curves. Introduction to Tacheometric Surveying.

Modern Surveying Methods: Principle and types of E.D.M. Instruments, Total stationadvantages and Applications. Introduction to Global Positioning System. Introduction to Drone survey and LiDARSurvey(Light Detection And Ranging).

UNIT - V

Photogrammetry Surveying:

Introduction, Basic concepts, perspective geometry of aerial photograph, relief and tilt displacements, terrestrial photogrammetry, flight planning; Stereoscopy, ground control extension for photographic mapping- aerial triangulation, radial triangulation, methods; photographic mapping- mapping using paper prints, mapping using stereo-plotting instruments, mosaics, map substitutes.

Text Books:

- 1. Surveying (Vol -1 & 2) by Duggal S K, Tata McGraw Hill Publishing Co. Ltd. New Delhi, 5^{th} edition, 2019.
- 2 Textbook of Surveying by C Venkatramaiah, Universities Press 1st Edition, 2011.

Reference Books:

- 1. Surveying (Vol 1), by B. C. Punmia, Ashok Kumar Jain and Arun Kumar Jain Laxmi Publications (P) ltd., New Delhi, 18th edition 2024.
- 2. Surveying (Vol -2), by B. C. Punmia, Ashok Kumar Jain and Arun Kumar Jain Laxmi Publications (P) ltd., New Delhi 17^{th} 2022.
- 3. Surveying (Vol 3), by B. C. Punmia, Ashok Kumar Jain and Arun Kumar Jain Laxmi Publications (P) ltd., New Delhi 16th 2023.
- 4. Plane Surveying and Higher Surveying by Chandra A M, New age International

HEHRU TECHNOLOGICAL TECHNOLOGICA TECHNOLOGIC

JAWAHARLAL NEHRU TECHNOLOGICAL UNIVERSITY KAKINADA

KAKINADA – 533 003, Andhra Pradesh, India

CIVIL ENGINEERING (R23- IInd COURSE STRUCTURE & SYLLABUS)

Pvt. Ltd., Publishers, New Delhi, 3rd Edition, 2015.

- 5. Surveying and Levelling by N.Basak Tata McGraw Hill Publishing Co. Ltd. New Delhi, 4th edition, 2014.
- 6. Surveying (Vol 1, 2 & 3), by Arora K R, Standard Book House, Delhi. Edition: 12th, 2015.

Web Resources:

https://koha.srmap.edu.in/cgi-bin/koha/opacdetail.pl?biblionumber=11522&shelfbrowse_itemnumber=23066



KAKINADA - 533 003, Andhra Pradesh, India

CIVIL ENGINEERING (R23- IInd COURSE STRUCTURE & SYLLABUS)

II Year – I Semester

L	T	P	C
3	0	0	3

STRENGTH OF MATERIALS

Course Learning Objectives:

- 1. To impart Fundamental concepts of Strength of Material and Principles of Elasticity and Plasticity Stress
- 2. To impart concepts of shear force and bending moment on various types of beams and loading conditions
- 3. To impart concepts of stresses developed in the cross section and bending equations calculation of section modulus of sections with different cross sections.
- 4. To the concepts above will be utilized in measuring deflections in beams under various loading and support conditions.
- 5. To classify cylinders and columns based on their thickness and to derive equations for measurement of stresses across the cross section when subjected to external pressure

Course Outcomes:

At the end of completion of the course, the student will be able

СО	Statement	Blooms level
CO 1	To understand the basic materials behavior under the influence of different external loading conditions and the support conditions.	L2
CO 2	To draw the diagrams indicating the variation of the key performance features like axial forces, bending moment and shear forces in structural members.	L3
CO 3	To acquire knowledge of bending concepts and calculation of section modulus and for determination of stresses developed in the beams	L2
CO 4	To analyze the deflections due to various loading conditions.	L3
CO 5	To assess stresses across section of the thin, thick cylinders and columns to arrive at optimum sections to withstand the internal pressure using Lame's equation	L4

Course Articulation Matrix:

	PO1	PO2	PO3	PO4	PO5	PO6	PO7	PO8	PO9	PO10	PO11	PO12	PSO1	PSO2
CO1	3	2	-	2	-	-	-	-	-	2	1	3	3	1
CO2	2	1	-	1	-	-	-	-	-	1	1	2	3	1
CO3	2	2	-	1	-	-	-	-	-	2	1	2	3	2
CO4	1	2	-	1	-	-	-	-	-	2	1	1	3	2
CO5	2	1	_	2	-	-	-	-	_	1	1	2	3	2

UNIT — I:

Simple Stresses and Strains: Elasticity and plasticity — Types of stresses and strains — Hooke's law — Factor of safety, Poisson's ratio - Relationship between Elastic constants — Bars of varying section — stresses in composite bars.

UNIT — II:

Shear Force and Bending Moment: Definition of beam — Types of beams — Concept of shear force and bending moment — Point of contra flexure — Relation between S.F., B.M



KAKINADA - 533 003, Andhra Pradesh, India

CIVIL ENGINEERING (R23- IInd COURSE STRUCTURE & SYLLABUS)

and rate of loading at a section of a beam; S.F and B.M diagrams for cantilever, simply supported and overhanging beams subjected to point loads, uniformly distributed loads, uniformly varying loads, partial uniformly distributed loads, couple and combination of these loads.

UNIT — III:

Flexural and Shear Stresses:

Flexural Stresses: Theory of simple bending — Assumptions — Derivation of bending equation, Neutral axis — Determination of bending stresses — section modulus of rectangular and circular sections (Solid and Hollow), I, T, Angle and Channel sections — Design of simple beams

Shear Stresses: Derivation of formula — Shear stress distribution across various beam sections like rectangular, circular, I, T Angle sections.

Torsion – circular shafts only.

UNIT — IV:

Deflection of Beams: Double integration and Macaulay's methods — Determination of slope and deflection for cantilever, simply supported and overhanging beams subjected to point loads, uniformly distributed loads, uniformly varying loads, partial uniformly distributed loads, couple and combination of these loads. Mohr's theorems — Moment area method — application to simple cases of cantilever.

UNIT — V:

Introduction – Classification of columns – Axially loaded compression members – Euler's crippling load theory – Derivation of Euler's critical load formulae for various end conditions – Equivalent length – Slenderness ratio – Euler's critical stress – Limitations of Euler's theory – Rankine – Gordon formula – Eccentric loading and Secant formula – Prof. Perry's formula.

Thin and Thick cylindrical shells — Derivation of formula for longitudinal and circumferential stresses — hoop, longitudinal and volumetric strains — changes in diameter, and volume of thin cylinders. Lames theory for thick cylinders, Derivation of Lames formulae, distribution of hoop and radial stresses across the thickness, compound cylinders-distribution of stresses

TEXTBOOKS:

- 1. Strength of Materials by R. K. Bansal, Lakshmi Publications, 16th Edition, 2022.
- 2. Strength of Materials by B. S. Basavarajaiah and P. Mahadevappa, Universities Press 3rd Edition, 2010
- 3. Strength of Materials by J.K. Gupta and S.K. Gupta, Cengage publications 2nd edition ,2024

REFERENCES:

- 1. Advanced Mechanics of Solids, L.S Srinath, McGraw Hill Education, 2017, 3rd Edition
- 2. Strength of Materials Fundamentals and Applications, T.D. Gunneswara Rao and Mudimby Andal, Cambridge University Press, 2018, 1st Edition

TAKINAOA

JAWAHARLAL NEHRU TECHNOLOGICAL UNIVERSITY KAKINADA

KAKINADA - 533 003, Andhra Pradesh, India

CIVIL ENGINEERING (R23- IInd COURSE STRUCTURE & SYLLABUS)

- 3. Mechanics of Materials, Beer and Johnston, McGraw Hill India Pvt. Ltd., 2020, 8th Edition (SI Units).
- 4. Mechanics of Solids E P Popov, Prentice Hall, 2nd Edition, 2015.
- 5. A Textbook of Strength of Materials, by R. K. Rajput, 7e (Mechanics of Solids) SI Units S. Chand & Co, NewDelhi 7th edition 2022.
- 6. Strength of Materials by S.S.Ratan Tata McGrill Publications 3rd Edition, 2016.

TA KINADA

JAWAHARLAL NEHRU TECHNOLOGICAL UNIVERSITY KAKINADA

KAKINADA - 533 003, Andhra Pradesh, India

CIVIL ENGINEERING (R23- IInd COURSE STRUCTURE & SYLLABUS)

II Year – I Semester

L	T	P	C
3	0	0	3

FLUID MECHANICS

Pre-requisite:

Course Objectives:

- 1. To explain basics of statics, kinematics and dynamics of fluids and various measuring techniques of hydrostatic forces on objects.
- 2. To impart ability to solve engineering problems in fluid mechanics
- 3. To enable the students measure quantities of fluid flowing in pipes, tanks and channels
- 4. To teach integral forms of fundamental laws of fluid mechanics to predict relevant pressures, velocities and forces.
- 5. To strengthen the students with fundamentals useful in application-intensive courses dealing with hydraulics, hydraulic machinery and hydrology in future courses.

Course Outcomes:

On Completion of the course, the students will be able to

COs	STATEMENTS	Blooms			
COS	STATEMENTS				
CO1	Understand the principles of fluid statics, kinematics and dynamics	L2			
CO2	Apply the laws of fluid statics and concepts of buoyancy	L3			
CO3	Understand the fundamentals of fluid kinematics and differentiate types of fluid flows	L2			
CO4	Apply the Principle of conservation of energy for flow measurement.	L3			
CO5	Analyse the losses in pipes and discharge through pipe network.	L4			

Course Articulation Matrix:

	PO1	PO2	PO3	PO4	PO5	PO6	PO7	PO8	PO9	PO10	PO11	PO12	PSO1	PSO2
CO1	3	1	-	-	-	2	-	_	1	=	1	1	3	1
CO2	3	3	-	-	_	2	-	_	3	=	3	3	3	1
CO3	3	1	-	_	_	3	_	_	1	-	1	1	3	2
CO4	3	2	-	-	_	1	-	_	2	=	2	2	3	2
CO5	3	3	-	-	_	2	-	_	3	-	3	3	3	2

UNIT - I

Basic concepts and definitions: Distinction between a fluid and a solid; Density, Specific weight, Specific gravity, Kinematic and dynamic viscosity; Variation of viscosity with temperature, Newton law of viscosity; Vapor pressure, Boiling point, Surface tension, Capillarity, Bulk modulus of elasticity, Compressibility

UNIT - II

Fluid statics: Fluid Pressure: Pressure at a point, Pascal's law, pressure variation with temperature, density and altitude. Piezometer, U-Tube Manometer, Single Column Manometer, U Tube Differential Manometer. Pressure gauges, Hydrostatic pressure and force: horizontal, vertical and inclined surfaces. Buoyancy and stability of floating bodies



KAKINADA – 533 003, Andhra Pradesh, India

CIVIL ENGINEERING (R23- IInd COURSE STRUCTURE & SYLLABUS)

UNIT - III

Fluid kinematics:

Classification of fluid flow: steady and unsteady flow; uniform and non-uniform flow; laminar and turbulent flow; rotational and irrotational flow; compressible and incompressible flow; ideal and real fluid flow; one, two and three dimensional flows; Stream line, path line, streak line and stream tube; stream function, velocity potential function. One, two and three - Dimensional continuity equations in Cartesian coordinates.

UNIT-IV

Fluid Dynamics: Surface and body forces; Equations of motion - Euler's equation; Bernoulli's equation - Derivation; Energy Principle; Practical applications of Bernoulli's equation: Venturimeter, orifice meter and Pitot tube; Momentum principle; Forces exerted by fluid flow on pipe bend; Vortex Flow - Free and Forced; Definitions of Reynolds Number, Froude Number, Mach Number, Weber Number and Euler Number;

UNIT - V

Analysis Of Pipe Flow: Energy losses in pipelines; Darcy – Weisbach equation; Minor losses in pipelines; Hydraulic Grade Line and Total Energy Line; Concept of equivalent length – Pipes in Parallel and Series.

Textbooks:

- 1. P. M. Modi and S. M. Seth, Hydraulics and Fluid Mechanics, Standard Book House 22^{nd, 2019}.
- 2. K. Subrahmanya, Theory and Applications of Fluid Mechanics, Tata McGraw Hill, 2nd edition 2018

Reference Books:

- 1. R. K. Bansal, A text of Fluid mechanics and hydraulic machines, Laxmi Publications (P) Ltd., New Delhi 11th edition, 2024.
- 2. N. Narayana Pillai, Principles of Fluid Mechanics and Fluid Machines, Universities Press Pvt Ltd, Hyderabad. 3rd Edition 2009.
- 3. Fluid Mechanics by Frank M. White, Henry Xue, Tata McGraw Hill, 9th edition, 2022.
- 4. C. S. P. Ojha, R. Berndtsson and P. N. Chadramouli, Fluid Mechanics and Machinery, Oxford University Press, 2010.
- 5. Introduction to Fluid Mechanics & Fluid Machines by S K Som, Gautam Biswas, S Chakraborty Tata McGraw Hill, 3rd edition 2011

Online Learning Resources:

https://archive.nptel.ac.in/courses/112/105/112105269/

https://nptel.ac.in/courses/112104118

https://nptel.ac.in/courses/105103192



KAKINADA - 533 003, Andhra Pradesh, India

CIVIL ENGINEERING (R23- IInd COURSE STRUCTURE & SYLLABUS)

II Year I Semester

SURVEYING LAB

L	T	P	С
0	0	3	1.5

Course Objectives:

By the end of this course student will be able to

- 1. Know about various linear and angular measuring instruments
- 2. Take Measurements in the linear and angular view
- 3. Determine the area and volume by interpreting the data obtained from surveying activities
- 4. Know modern equipment such as total station
- 5. Draft field notes from survey data

Course Outcomes:

Upon the successful completion of this course, the students will able to:

- 1. Handle various linear and angular measuring instruments
- 2. Measure the linear and angular measurements
- 3. Calculate the area and volume by interpreting the data obtained from surveying activities
- 4. Handle modern equipment such as total station
- 5. Prepare field notes from survey data

Course Articulation Matrix:

С	РО	РО	РО	РО	PO	РО	РО	РО	PO	PO1	PO1	PO1	PSO	PSO
О	1	2	3	4	5	6	7	8	9	0	1	2	1	2
CO 1	2	2	-	2	1	-	-	-	3	2	2	2	2	-
CO 2	2	2	-	2	1	-	-	-	3	3	3	2	2	-
CO 3	2	2	-	2	1	-	-	-	3	2	2	2	2	-
CO 4	1	2			3				3	2	2	1	1	
CO 5	2	1			-				3	2	2	1	1	

List of Field Works:

- 1. Chain survey of road profile with offsets in case of road widening.
- 2. Determination of distance between two inaccessible points by using compass.
- 3. Plane table survey; finding the area of a given boundary by the method of Radiation
- 4. Fly levelling: Height of the instrument method (differential leveling)
- 5. Fly levelling: rise and fall method.
- 6. Theodolite survey: determining the horizontal and vertical angles by the method of repetition method
- 7. Theodolite survey: finding the distance between two in accessible points.
- 8. Theodolite survey: finding the height of far object.
- 9. Determination of area perimeter using total station.
- 10. Determination of distance between two inaccessible point by using total station.
- 11. Setting out a curve
- 12. Determining the levels of contours



KAKINADA - 533 003, Andhra Pradesh, India

CIVIL ENGINEERING (R23- IInd COURSE STRUCTURE & SYLLABUS)

II Year I Semester

L	T	P	С
0	0	3	1.5

STRENGTH OF MATERIALOS LAB

Course objectives: By the end of this course student will be able to

- 1. To determine the tensile strength and yield parameters of mild steel
- 2. To find out flexural strengths of Steel/Wood specimens and measure deflections
- 3. To determine the torsion parameters of mild steel bar
- 4. To determine the hardness numbers, impact and shear strengths of metals
- 6. To determine the load-deflection parameters for springs

Course Outcomes:

- 1. Conduct tensile strength test and draw stress-strain diagrams for ductile metals
- 2. Perform bending test and determine load-deflection curve of steel/wood
- 3. Able to conduct torsion test and determine torsion parameters
- 4. Perform hardness, impact and shear strength tests and calculate hardness numbers, impact and shear strengths
- 5. Able to conduct tests on closely coiled and open coiled springs and calculate deflections

LIST OF EXPERIMENTS:

- 1. Tension test.
- 2. Bending test on (Steel/Wood) Cantilever beam.
- 3. Bending test on simply supported beam.
- 4. Torsion test.
- 6. Hardness test.
- 7. Compression test on Open coiled springs
- 8. Tension test on Closely coiled springs
- 9. Compression test on wood/ concrete
- 10. Izod / Charpy Impact test on metals
- 11. Shear test on metals
- 12. Use of electrical resistance strain gauges.
- 12. Continuous beam deflection test.

CHIMOLOGICA

JAWAHARLAL NEHRU TECHNOLOGICAL UNIVERSITY KAKINADA

KAKINADA - 533 003, Andhra Pradesh, India

CIVIL ENGINEERING (R23- IInd COURSE STRUCTURE & SYLLABUS)

II Year I Semester

L	T	P	C
0	0	3	1.5

BUILDING PLANNING AND DRAWING

Course Objectives:

- 1. Initiating the student to different building bye-laws and regulations.
- 2. Imparting the planning aspects of residential buildings and public buildings.
- 3. Giving training exercises on various signs and bonds.
- 4. Giving training exercises on different building units.
- 5. Imparting the skills and methods of planning of various buildings.

Course Outcomes:

Upon successful completion of this course the students will be able to:

- 1. Plan various buildings as per the building by-laws.
- 2. Distinguish the relation between the plan, elevation and cross section and identify the form and functions among the buildings.
- 3. Draw signs and bonds
- 4. Draw different building units
- 5. Learn the skills of drawing building elements and plan the buildings as per requirements.

Course Articulation Matrix:

CO	PO1	PO2	PO3	PO4	PO5	PO6	PO7	PO8	PO9	PO10	PO11	PO12	PSO1	PSO2	PSO3
CO1	1	1	2	-	-	3	3	2	-	2	2	2	3	-	2
CO2	1	1	2	-	-	3	2	-	-	2	1	1	-	-	-
CO3	1	1	2	-	-	3	3	2	-	2	2	2	3	1	1
CO4	1	1	2	-	-	3	3	2	-	2	2	2	3	1	1
CO5	1	1	2	_	-	3	3	2	_	2	2	2	3	1	1

Syllabus:

- 1. Detailing & Drawing of Sign Conventions.
- 2. Detailing & Drawing of English Bond.
- 3. Detailing & Drawing of Flemish Bond.
- 4. Detailing & Drawing of Doors.
- 5. Detailing & Drawing of Windows.
- 6. Detailing & Drawing of Ventilators & Roofs.
- 7. Drawing of Line Diagram of Residential Buildings by using Building Bye- Laws.
- 8. Drawing of Plan, Elevation & Section from line diagram for a single Storey Building.
- 9. Drawing of Plan, Elevation & Section for Hospital Building.
- 10. Drawing of Plan, Elevation & Section for Industrial Building.

Text Books:

- 1. Planning, designing and Scheduling, Gurcharan Singh and Jagdish Singh
- 2. Building planning and drawing by M. Chakraborti.

HEHRU TECHNOLOGICAL TO THE THE TECHNOLOGICAL TO THE TECHNOLOGICAL TO THE TECHNOLOGICAL TO THE

JAWAHARLAL NEHRU TECHNOLOGICAL UNIVERSITY KAKINADA

KAKINADA - 533 003, Andhra Pradesh, India

CIVIL ENGINEERING (R23- IInd COURSE STRUCTURE & SYLLABUS)

3. Building drawing, M G Shah, C M Kale and S Y Patki, Tata McGraw Hill, New Delhi.

Reference Books:

- 1. National Building Code 2016 (Volume- I & II).
- 2. Principles of Building Drawing, M G Shah and C M Kale, Trinity Publications, New Delhi.
- 3. Civil Engineering drawing and House planning, B. P. Verma, Khanna publishers, NewDelhi.
- 4. Civil Engineering Building practice, Suraj Singh: CBS Publications, New Delhi, and Chennai
- 5. Building Materials and Construction, G. C Saha and Joy Gopal Jana, McGrawHill Education (P)India Ltd. New Delhi.



KAKINADA - 533 003, Andhra Pradesh, India

CIVIL ENGINEERING (R23- IInd COURSE STRUCTURE & SYLLABUS)

II Year I Semester

L	T	P	C
2	0	0	

ENVIRONMENTAL SCIENCE

Course Objectives:

- To make the students to get awareness on environment
- To understand the importance of protecting natural resources, ecosystems for future generations and pollution causes due to the day-to-day activities of human life
- To save earth from the inventions by the engineers.

UNIT – I

Multidisciplinary Nature of Environmental Studies: – Definition, Scope and Importance – Need for Public Awareness.

Natural Resources: Renewable and non-renewable resources – Natural resources and associated problems – Forest resources – Use and over – exploitation, deforestation, case studies – Timber extraction – Mining, dams and other effects on forest and tribal people – Water resources – Use and over utilization of surface and ground water – Floods, drought, conflicts over water, dams – benefits and problems – Mineral resources: Use and exploitation, environmental effects of extracting and using mineral resources, case studies – Food resources: World food problems, changes caused by agriculture and overgrazing, effects of modern agriculture, fertilizer-pesticide problems, water logging, salinity, case studies. – Energy resources:

UNIT – II

Ecosystems: Concept of an ecosystem. – Structure and function of an ecosystem – Producers, consumers and decomposers – Energy flow in the ecosystem – Ecological succession – Food chains, food webs and ecological pyramids – Introduction, types, characteristic features, structure and function of the following ecosystem:

- a. Forest ecosystem.
- b. Grassland ecosystem
- c. Desert ecosystem
- d. Aquatic ecosystems (ponds, streams, lakes, rivers, oceans, estuaries)

Biodiversity and Its Conservation: Introduction and Definition: genetic, species and ecosystem diversity – Bio-geographical classification of India – Value of biodiversity: consumptive use, Productive use, social, ethical, aesthetic and option values – Biodiversity at global, National and local levels – India as a mega-diversity nation – Hot-sports of biodiversity – Threats to biodiversity: habitat loss, poaching of wildlife, man-wildlife conflicts – Endangered and endemic species of India – Conservation of biodiversity: In-situ and Ex-situ conservation of biodiversity.

UNIT – III

Environmental Pollution: Definition, Cause, effects and control measures of:

- a. Air Pollution.
- b. Water pollution
- c. Soil pollution
- d. Marine pollution
- e. Noise pollution
- f. Thermal pollution



KAKINADA – 533 003, Andhra Pradesh, India

CIVIL ENGINEERING (R23- IInd COURSE STRUCTURE & SYLLABUS)

g. Nuclear hazards

Solid Waste Management: Causes, effects and control measures of urban and industrial wastes – Role of an individual in prevention of pollution – Pollution case studies – Disaster management: floods, earthquake, cyclone and landslides.

UNIT – IV

Social Issues and the Environment: From Unsustainable to Sustainable development – Urban problems related to energy – Water conservation, rain water harvesting, watershed management – Resettlement and rehabilitation of people; its problems and concerns. Case studies – Environmental ethics: Issues and possible solutions – Climate change, global warming, acid rain, ozone layer depletion, nuclear accidents and holocaust. Case Studies – Wasteland reclamation. – Consumerism and waste products. – Environment Protection Act. – Air (Prevention and Control of Pollution) Act. – Water (Prevention and control of Pollution) Act – Wildlife Protection Act – Forest Conservation Act – Issues involved in enforcement of environmental legislation – Public awareness.

UNIT - V

Human Population And The Environment: Population growth, variation among nations. Population explosion – Family Welfare Programmes. – Environment and human health – Human Rights – Value Education – HIV/AIDS – Women and Child Welfare – Role of information Technology in Environment and human health – Case studies.

Field Work: Visit to a local area to document environmental assets River/forest grassland/hill/mountain – Visit to a local polluted site-Urban/Rural/Industrial/Agricultural Study of common plants, insects, and birds – river, hill slopes, etc.

Textbooks:

- 1. Erach Bharucha, Text book of Environmental Studies for Undergraduate Courses, Universities Press (India) Private Limited, 2019.
- 2. Palaniswamy, Environmental Studies, 2/e, Pearson education, 2014.
- 3. S.Azeem Unnisa, Environmental Studies, Academic Publishing Company, 2021.
- 4. K.Raghavan Nambiar, "Text book of Environmental Studies for Undergraduate Courses as per UGC model syllabus", SciTech Publications (India), Pvt. Ltd, 2010.

Reference Books:

- 1. Deeksha Dave and E.Sai Baba Reddy, Textbook of Environmental Science, 2/e, Cengage Publications, 2012.
- 2. M.Anji Reddy, "Textbook of Environmental Sciences and Technology", BS Publication, 2014.
- 3. J.P. Sharma, Comprehensive Environmental studies, Laxmi publications, 2006.
- 4. J. Glynn Henry and Gary W. Heinke, Environmental Sciences and Engineering, Prentice Hall of India Private limited, 1988.
- 5. G.R. Chatwal, A Text Book of Environmental Studies, Himalaya Publishing House, 2018.
- 6. Gilbert M. Masters and Wendell P. Ela, Introduction to Environmental Engineering and Science, 1/e, Prentice Hall of India Private limited, 1991.

Online Learning Resources:

- https://onlinecourses.nptel.ac.in/noc23 hs155/preview
- <a href="https://www.edx.org/learn/environmental-science/rice-university-ap-r-environmental-science-part-3-pollution-and-resources?index=product&objectID=course-3a6da9f2-science-part-3-pollution-and-resources?index=product&objectID=course-3a6da9f2-science-part-3-pollution-and-resources?index=product&objectID=course-3a6da9f2-science-part-3-pollution-and-resources?index=product&objectID=course-3a6da9f2-science-part-3-pollution-and-resources?index=product&objectID=course-3a6da9f2-science-part-3-pollution-and-resources?index=product&objectID=course-3a6da9f2-science-part-3-pollution-and-resources?index=product&objectID=course-3a6da9f2-science-part-3-pollution-and-resources?index=product&objectID=course-3a6da9f2-science-part-3-pollution-and-resources?index=product&objectID=course-3a6da9f2-science-part-3-pollution-and-resources?index=product&objectID=course-3a6da9f2-science-part-3-pollution-and-resources?index=product&objectID=course-3a6da9f2-science-part-3-pollution-and-resources.



KAKINADA - 533 003, Andhra Pradesh, India

CIVIL ENGINEERING (R23- IInd COURSE STRUCTURE & SYLLABUS)

d84c-4773-8388-

<u>1b2f8f6a75f2&webview=false&campaign=AP%C2%AE+Environmental+Science++Part+3%3A+Pollution+and+Resources&source=edX&product_category=course&placement_url=https%3A%2F%2Fwww.edx.org%2Flearn%2Fenvironmental-science</u>

- http://ecoursesonline.iasri.res.in/Courses/Environmental%20Science-I/Data%20Files/pdf/lec07.pdf
- https://www.youtube.com/watch?v=5QxxaVfgQ3k

Course Outcomes:

COs	Statements	Blooms
		Level
CO1	Grasp multi disciplinary nature of environmental studies and various	L2
	renewable and non-renewable resources.	
CO2	Understand flow and bio-geo- chemical cycles and ecological	L2
	pyramids.	
CO3	Understand various causes of pollution and solid waste management	L2
	and related preventive measures.	
CO4	Understand the rainwater harvesting, watershed management, ozone	L2
	layer depletion and waste land reclamation.	
CO5	Illustrate the causes of population explosion, value education and	L3
	welfare programmes.	

MEHRU TECHNOLOGIC

JAWAHARLAL NEHRU TECHNOLOGICAL UNIVERSITY KAKINADA

KAKINADA - 533 003, Andhra Pradesh, India

CIVIL ENGINEERING (R23- IInd COURSE STRUCTURE & SYLLABUS)

II Year II Semester

L	T	P	С
2	0	0	2

MANAGERIAL ECONOMICS AND FINANCIAL ANALYSIS

Course Objectives:

- To inculcate the basic knowledge of microeconomics and financial accounting
- To make the students learn how demand is estimated for different products, inputoutput relationship for optimizing production and cost
- To Know the Various types of market structure and pricing methods and strategy
- To give an overview on investment appraisal methods to promote the students to learn how to plan long-term investment decisions.
- To provide fundamental skills on accounting and to explain the process of preparing financial statements.

Course Outcomes:

- Define the concepts related to Managerial Economics, financial accounting and management(L2)
- Understand the fundamentals of Economics viz., Demand, Production, cost, revenue and markets (L2)
- Apply the Concept of Production cost and revenues for effective Business decision (L3)
- Analyze how to invest their capital and maximize returns (L4)
- Evaluate the capital budgeting techniques. (L5)
- Develop the accounting statements and evaluate the financial performance of business entity (L5)

UNIT - I Managerial Economics

Introduction – Nature, meaning, significance, functions, and advantages. Demand-Concept, Function, Law of Demand - Demand Elasticity- Types – Measurement. Demand Forecasting-Factors governing Forecasting, Methods. Managerial Economics and Financial Accounting and Management.

UNIT - II Production and Cost Analysis

Introduction – Nature, meaning, significance, functions and advantages. Production Function– Least- cost combination– Short run and long run Production Function- Isoquants and Is costs, Cost & Break-Even Analysis - Cost concepts and Cost behaviour- Break-Even Analysis (BEA) - Determination of Break-Even Point (Simple Problems).

UNIT - III Business Organizations and Markets

Introduction – Forms of Business Organizations- Sole Proprietary - Partnership - Joint Stock Companies - Public Sector Enterprises. Types of Markets - Perfect and Imperfect Competition - Features of Perfect Competition Monopoly- Monopolistic Competition—Oligopoly-Price-Output Determination - Pricing Methods and Strategies

UNIT - IV Capital Budgeting

Introduction – Nature, meaning, significance. Types of Working Capital, Components, Sources of Short-term and Long-term Capital, Estimating Working capital requirements. Capital Budgeting– Features, Proposals, Methods and Evaluation. Projects – Pay Back

THE HRU TECHNOLOGIC

JAWAHARLAL NEHRU TECHNOLOGICAL UNIVERSITY KAKINADA

KAKINADA - 533 003, Andhra Pradesh, India

CIVIL ENGINEERING (R23- IInd COURSE STRUCTURE & SYLLABUS)

Method, Accounting Rate of Return (ARR) Net Present Value (NPV) Internal Rate Return (IRR) Method (sample problems)

UNIT - V Financial Accounting and Analysis

Introduction – Concepts and Conventions- Double-Entry Bookkeeping, Journal, Ledger, Trial Balance- Final Accounts (Trading Account, Profit and Loss Account and Balance Sheet with simple adjustments). Introduction to Financial Analysis - Analysis and Interpretation of Liquidity Ratios, Activity Ratios, and Capital structure Ratios and Profitability.

Textbooks:

- 1. Varshney & Maheswari: Managerial Economics, Sultan Chand.
- 2. Aryasri: Business Economics and Financial Analysis, 4/e, MGH.

Reference Books:

- 1. Ahuja Hl Managerial economics Schand.
- 2. S.A. Siddiqui and A.S. Siddiqui: Managerial Economics and Financial Analysis, New Age International.
- 3. Joseph G. Nellis and David Parker: Principles of Business Economics, Pearson, 2/e, New Delhi.
- 4. Domnick Salvatore: Managerial Economics in a Global Economy, Cengage.

Online Learning Resources:

https://www.slideshare.net/123ps/managerial-economics-ppt

https://www.slideshare.net/rossanz/production-and-cost-45827016

https://www.slideshare.net/darkyla/business-organizations-19917607

https://www.slideshare.net/balarajbl/market-and-classification-of-market

https://www.slideshare.net/ruchi101/capital-budgeting-ppt-59565396

https://www.slideshare.net/ashu1983/financial-accounting



KAKINADA – 533 003, Andhra Pradesh, India

CIVIL ENGINEERING (R23- IInd COURSE STRUCTURE & SYLLABUS)

II Year II Semester

ENGINEERING GEOLOGY

L T P C 3 0 0 3

Course Learning Objectives:

The objective of this course is:

- 1. To know the importance of Engineering Geology to the Civil Engineering.
- 2. To enable the students understand what minerals and rocks are and their formation and identification.
- 3. To highlight significance/ importance/ role of Engineering Geology in construction of Civil Engineering structures.
- 4. To enable the student realize its importance and applications of Engineering Geology in Civil Engineering constructions.
- 5. concepts of Groundwater and its geophysical methods.

Course Outcomes:

Upon the successful completion of this course, the students will be able to:

- 1. Understand the significance of geological agents on Earth surface and its significance in Civil Engineering.
- 2. Identify and understand the properties of Minerals and Rocks.
- 3. Understand the concepts of Groundwater and its geophysical methods.
- 4. Classify and measure the Earthquake prone areas, Landslides and subsidence to practice the hazard zonation.
- 5. Investigate the project site for mega/mini civil engineering projects and site selection for mega engineering projects like Dams, Reservoirs and Tunnels.

Course Articulation Matrix:

	PO	PSO	PSO											
	1	2	3	4	5	6	7	8	9	10	11	12	1	2
CO.1	3	-	-	-	-	-	-	-	-	-	-	1	2	-
CO.2	2	1	-	-	-	-	-	-	-	-	-	-	1	-
CO.3	3	2	-	-	-	-	-	-	-	-	-	-	1	-
CO.4	3	3	3	2	3	-	2	-	-	-	2	2	2	2
CO.5	3	3	2	2	3	ı	2	-	-	-	2	2	2	2

SYLLABUS:

UNIT-I:

Introduction: Branches of Geology, Importance of Geology in Civil Engineering with case studies, Weathering of rocks, Geological agents, weathering process of Rock, Rivers and geological work of rivers.



KAKINADA – 533 003, Andhra Pradesh, India

CIVIL ENGINEERING (R23- IInd COURSE STRUCTURE & SYLLABUS)

UNIT-II

Mineralogy And Petrology: Definitions of mineral and rock-Different methods of study of mineral and rock. Physical properties of minerals and rocks for megascopic study for the following minerals and rocks. Common rock forming minerals: Feldspar, Quartz Group, Olivine, Augite, Hornblende, Mica Group, Asbestos, Talc, Chlorite, Kyanite, Garnet, Calcite and ore forming minerals are Pyrite, Hematite, Magnetite, Chlorite, Galena, Pyrolusite, Graphite, Chromite, Magnetite and Bauxite. Classification, structures ,textures and forms of Igneous rocks, Sedimentary rocks, Metamorphic rocks, and their megascopic study of granite varieties, (pink, gray, green). Pegmatite, Dolerite, Basalt etc., Shale, Sand Stone, Lime Stone, Laterite, Quartzite, Gneiss, Schist, Marble, Khondalite and Slate.

UNIT-III

Structural Geology: Strike, Dip and Outcrop study of common geological structures associating with the rocks such as Folds, Faults, Joints and Unconformities- parts, types, mechanism and their importance in Civil Engineering.

UNIT-IV

Ground Water: Water table, Cone of depression, Geological controls of Ground Water Movement, Ground Water Exploration Techniques.

Earthquakes and Land Slides: Terminology, Classification, causes and effects, Shield areas and Seismic bells, Richter scale intensity, Precautions of building constructions in seismic areas. Classification of Landslides, Causes and Effects, measures to be taken prevent their occurrence at Landslides.

Geophysics: Importance of Geophysical methods, Classification, Principles of Geophysical study by Gravity method, Magnetic method, Electrical methods, Seismic methods, Radiometric method and Electrical resistivity, Seismic refraction methods and Engineering properties of rocks.

UNIT-V

Geology of Dams, Reservoirs and Tunnels: Types and purpose of Dams, Geological considerations in the selection of a Dam site. Geology consideration for successful constructions of reservoirs, Life of Reservoirs. Purpose of Tunnelling, effects, Lining of Tunnels. Influence of Geology for successful Tunnelling.

TEXT BOOKS:

- 1. Engineering Geology by N. ChennaKesavulu, Laxmi Publications . 2ndEdn 2014.
- 2. Engineering & General Geology by Parbin Singh Katson educational series 8th 2023

REFERENCES:

- 1. Engineering Geology by SubinoyGangopadhay Oxford University press 1st edition, 2012.
- 2. Engineering Geology by D. Venkat Reddy, Vikas Publishing, 2ndEdn, 2017,

TAKINAOA

JAWAHARLAL NEHRU TECHNOLOGICAL UNIVERSITY KAKINADA

KAKINADA – 533 003, Andhra Pradesh, India

CIVIL ENGINEERING (R23- IInd COURSE STRUCTURE & SYLLABUS)

- 3. Geology for Engineers and Environmental Society' Alan E Kehew, 3rd edn., 2013) Pearson publications.
- 4. 'Environmental Geology' (2013) K.S. Valdiya, 2nd ed., McGraw Hill Publications.

Web Materials:

- 1. http://nptel.iitm.ac.in/video.php?subjectId=105105106
- 2. http://nptel.iitm.ac.in/video.php?courseId=1055&p=1
- 4. http://nptel.iitm.ac.in/video.php?courseId=1055&p=3
- 5. http://nptel.iitm.ac.in/video.php?courseId=1055&p=4



KAKINADA - 533 003, Andhra Pradesh, India

CIVIL ENGINEERING (R23- IInd COURSE STRUCTURE & SYLLABUS)

II Year II Semester

	L	T	P	C
ĺ	3	0	0	3

CONCRETE TECHNOLOGY

Course Learning Objectives

Upon successful completion of this course, the student will be able to

- 1. Learn materials and their properties used in the production of concrete
- 2. Learn the behavior of concrete at fresh stage
- 3. Learn the behavior of concrete at hardened stage
- 4. Learn the influence of elasticity, creep and shrinkage on concrete
- 5. Learn the mix design methodology and special concretes

Course Outcomes: At the end of the course, the student will be able to

- CO1 Familiarise the basic ingredients of concrete and their role in the production of concrete and its behaviour in the field.
- CO2 Test the fresh concrete properties and the hardened concrete properties. Understand the basic concepts of concrete. Design the concrete mix by BIS method.
- CO3 Evaluate the ingredients of concrete through lab test results. realise the importance of quality of concrete
- CO4 Understand the behaviour of concrete in various environments.
- CO5 Familiarize the basic concepts of special concrete and their production and applications.

Detailed Syllabus:

UNIT-I CEMENTS: Portland cement – Chemical composition – Hydration, Setting of cement, Fineness of cement, Structure of hydrate cement – Test for physical properties – Different grades of cements – Admixtures – Mineral and chemical admixtures – accelerators, retarders, air entrainers, plasticizers, super plasticizers, fly ash and silica fume

AGGREGATES: Classification of aggregate – Particle shape & texture – Bond, strength & other mechanical properties of aggregates – Specific gravity, Bulk density, porosity, adsorption & moisture content of aggregate – Bulking of sand –Deleterious substances – Soundness – Alkali aggregate reaction – Thermal properties – Sieve analysis – Fineness modulus – Grading curves – Grading of fine & coarse Aggregates – Maximum aggregate size- Quality of mixing water

UNIT-II FRESH CONCRETE: Steps inManufacture of Concrete-proportion, mixing, placing, compaction, finishing, curing – including various types in each stage. Properties of fresh concrete-Workability – Factors affecting workability – Measurement of workability by different tests, Setting times of concrete, Effect of time and temperature on workability – Segregation & bleeding – Mixing and vibration of concrete, Ready mixed concrete, Shotcrete

KAKINADA - 533 003, Andhra Pradesh, India

CIVIL ENGINEERING (R23- IInd COURSE STRUCTURE & SYLLABUS)

- UNIT-III HARDENED CONCRETE: Water / Cement ratio Abram's Law Gel/space ratio
 Nature of strength of concrete –Maturity concept Strength in tension & compression Factors affecting strength Relation between compression & tensile strength Curing, Testing of Hardened Concrete:Compression test Tension test Factors affecting strength Flexure test –Splitting test Non-destructive testing methods Codal provisions for NDT.
- UNIT-IV ELASTICITY, CREEP & SHRINKAGE Modulus of elasticity Dynamic modulus of elasticity Poisson's ratio Creep of concrete Factors influencing creep Relation between creep & time Nature of creep Effects of creep Shrinkage –types of shrinkage.
- UNIT- V MIX DESIGN AND SPECIAL CONCRETES: Ready mixed concrete, Fibre reinforced concrete Different types of fibres Factors affecting properties of FRC, High performance concrete Self consolidating concrete, Self healing concrete. Factors in the choice of mix proportions –Quality control of concrete- Statistical methods- Acceptance Criteria-Concepts Proportioning of concrete mixes by ACI method and IS Code method

TEXT BOOKS

- 1. Properties of Concrete by A.M. Neville PEARSON 4th edition
- 2. Concrete Technology by M.L. Gambhir. Tata Mc.Graw Hill Publishers, New Delhi 5th edition 2013.
- 3. Concrete Technology by Job Thomas, Cengagae Publications, 1st edition, 2015

References

- 1. Concrete Microstructure, Properties of Materials by P.K. Mehta and Moterio. McGraw Hill 4th edition 2014
- 2. Concrete Technology, J.J. Brooks and A. M. Neville, Pearson, 2019, 2nd Edition.
- 3. Concrete Technology by M. S. Shetty. S. Chand & Co.; 2004
- 4. Concrete Technology by A.R. Santha Kumar, Oxford University Press, New Delhi



KAKINADA - 533 003, Andhra Pradesh, India

CIVIL ENGINEERING (R23- IInd COURSE STRUCTURE & SYLLABUS)

II Year – II Semester

L	T	P	C
3	0	0	3

STRUCTURAL ANLAYSIS

Course Learning Objectives

Upon successful completion of this course, the student will be able to

- 1. Learn energy theorems
- 2. Learn the analysis of indeterminate structures
- 3. Analysis of fixed and continuous beams
- 4. Learn about slope-deflection method
- 5. Learn about Moment distribution method

Course Outcomes: At the end of the course, the student will be able to

- 1. Apply energy theorems to analyze trusses
- 2. analyze indeterminate structures by using Castigliano's-II theorem
- 3. Analysis of fixed and continuous beams
- 4. Analyze continuous beams and portal frames by using slope-deflection method
- 5. Analyze continuous beams and portal frames by using Moment distribution method

UNIT - I

ENERGY THEOREMS: Introduction-Strain energy in linear elastic system, expression of strain energy due to axial load, bending moment and shear forces – Castigliano's first theoremDeflections of simple beams and pin jointed trusses.

UNIT - II

ANALYSIS OF INDETERMINATE STRUCTURES: Indeterminate Structural Analysis – Determination of static and kinematic indeterminacies – Solution of trusses with upto two degrees of internal and external indeterminacies – Castigliano's–II theorem.

UNIT - III

FIXED BEAMS & CONTINUOUS BEAMS: Introduction to statically indeterminate beams with uniformly distributed load, central point load, eccentric point load, number of point loads, uniformly varying load, couple and combination of loads – Shear force and Bending moment diagrams – Deflection of fixed beams effect of sinking of support, effect of rotation of a support.

UNIT - IV

SLOPE-DEFLECTION METHOD: Introduction-derivation of slope deflection equations-application to continuous beams with and without settlement of supports - Analysis of single bayportal frames without sway.

UNIT - V

MOMENT DISTRIBUTION METHOD: Introduction to moment distribution method-Application to continuous beams with and without settlement of supports-Analysis of single bay storey portal frames without sway.

TAKINA DA

JAWAHARLAL NEHRU TECHNOLOGICAL UNIVERSITY KAKINADA

KAKINADA - 533 003, Andhra Pradesh, India

CIVIL ENGINEERING (R23- IInd COURSE STRUCTURE & SYLLABUS)

Textbooks:

- 1. Analysis of Structures Vol-I&II by V.N.Vazirani&M.M.Ratwani, Khanna Publications,
 - New Delhi.
- 2. Basic Structural Analysis by C.S.Reddy., Tata McGraw Hill Publishers. 3rd edition 2017.

Reference Books:

- 1. Structural analysis by Aslam Kassimali Cengage publications 6th edition 2020.
- 2. Structural analysis Vol.I and II by Dr.R.Vaidyanathan and Dr.PPerumal– Laxmi publications. 3rd 2016
- 3. Introduction to structural analysis by B.D.Nautiyal, New Age international publishers, New Delhi.
- 4. Structural Analysis D.S.Prakasarao -Univeristy press.
- 5. Strength of Materials and Mechanics of Structures by B.C.Punmia, Khanna Publications,

New Delhi.



KAKINADA - 533 003, Andhra Pradesh, India

CIVIL ENGINEERING (R23- IInd COURSE STRUCTURE & SYLLABUS)

II Year II Semester

L	T	P	C
3	0	0	3

HYDRAULICS AND HYRAULIC MACHINERY

Pre-requisite: Fluid Mechanics

Course Objectives:

- 1. To Introduce concepts of laminar and turbulent flows
- 2. To teach principles of uniform flows through open channel.
- 3. To teach principles of non-uniform flows through open channel.
- 4. To impart knowledge on design of turbines.
- 5. To impart knowledge on design of pumps

Course Outcomes:

On Completion of the course, the students will be able to:

COs	STATEMENTS	Blooms
COS	STATEMENTS	level
CO1		L2
CO2	Apply the knowledge of fluid mechanics to address the uniform flow problems in open channels.	
CO3	Solve non-uniform flow problems and hydraulic jump phenomenon in open channel flows.	
CO4	Evaluate the performance of impact of jets on plates and design Pelton wheel, Francis and Kaplan turbine	L5
CO5	Understand the principles, losses and its efficiencies of centrifugal pumps	L2

Course Articulation Matrix:

	PO1	PO2	PO3	PO4	PO5	PO6	PO7	PO8	PO9	PO10	PO11	PO12	PSO1	PSO ₂
CO1	3	2	-	-	-	2	-	-	-	-	2	-	3	1
CO2	3	3	-	-	-	3	-	-	-	-	3	-	3	1
CO3	3	3	-	-	-	3	-	-	-	-	3	-	3	1
CO4	3	3	-	-	-	3	-	-	-	-	3	-	3	2
CO5	3	2	-	-	-	2	-	-	-	-	2	-	3	2

UNIT - I

Laminar & Turbulent flow in pipes: Laminar Flow- Laminar flow through: circular pipes, annulus and parallel plates. Stoke's law, Measurement of viscosity. Reynolds experiment, Transition from laminar to turbulent flow. Resistance to flow of fluid in smooth and rough pipes-Moody's diagram – Introduction to boundary layer theory.

UNIT - II

Uniform flow in Open Channels: Open Channel Flow - Comparison between open channel flow and pipe flow, geometrical parameters of a channel, classification of open channels, classification of open channel flow, Velocity Distribution of channel section. Hydraulically efficient channel sections: Rectangular, trapezoidal and triangular channels, Energy and Momentum correction factors



KAKINADA - 533 003, Andhra Pradesh, India

CIVIL ENGINEERING (R23- IInd COURSE STRUCTURE & SYLLABUS)

UNIT - III

Non-Uniform flow in Open Channels: Specific energy, critical flow, discharge curve, Specific force, Specific depth, and Critical depth. Measurement of Discharge and Velocity – Gradually Varied Flow- Dynamic Equation of Gradually Varied Flow. Hydraulic Jump and classification - Elements and characteristics- Energy dissipation.

UNIT - IV

Impact of Jets: Hydrodynamic force of jets on stationary and moving flat, inclined and curved vanes - Velocity triangles at inlet and outlet - Work done and efficiency Hydraulic Turbines: Classification of turbines; pelton wheel and its design. Francis turbine and its design - efficiency - Draft tube: theory - characteristic curves of hydraulic turbines. Cavitation: causes and effects.

UNIT – V

pumps: Working principles of a centrifugal pump, work done by impeller; heads, losses and efficiencies; minimum starting speed; Priming; specific speed; limitation of suction lift, net positive suction head (NPSH); Performance and characteristic curves; Cavitation effects; Multistage centrifugal pumps; troubles and remedies

TEXT BOOKS: -

- 1. P. M. Modi and S. M. Seth, Hydraulics and Fluid Mechanics, Standard Book House 22^{nd, 2019.}
- 2. K. Subrahmanya, Theory and Applications of Fluid Mechanics, Tata McGraw Hill, 2nd edition 2018

Reference Books:

- 1. R. K. Bansal, A text of Fluid mechanics and hydraulic machines, Laxmi Publications (P) Ltd., New Delhi 11th edition, 2024.
- 2. Fluid Mechanics by Frank M. White, Henry Xue, Tata McGraw Hill, 9th edition, 2022.
- 3. C. S. P. Ojha, R. Berndtsson and P. N. Chadramouli, Fluid Mechanics and Machinery, Oxford University Press, 2010.
- 4. Introduction to Fluid Mechanics & Fluid Machines by S K Som, Gautam Biswas, S Chakraborty 3rd edition 2011

Online Learning Resources:

https://nptel.ac.in/courses/105105203

https://archive.nptel.ac.in/courses/112/106/112106300/

https://archive.nptel.ac.in/courses/112/103/112103249/

KAKINADA - 533 003, Andhra Pradesh, India

CIVIL ENGINEERING (R23- IInd COURSE STRUCTURE & SYLLABUS)

II Year II Semester

L	T	P	C
0	0	3	1.5

CONCRETE TECHNOLOGY LABORATORY

Course Learning Objectives

Upon successful completion of this course, the student will be able to

To test basic properties of ingredients of concrete fresh and hardened concrete properties

Course Outcomes: At the end of the course, the student will be able to

- CO1 Outline importance of testing cement and its properties
- CO2 Assess different properties of Aggregates
- CO3 Assess fresh concrete properties and their relevance to hardened concrete
- CO4 Assess hardened concrete properties

Detailed Syllabus:

1.Tests on Cement

Normal Consistency and Fineness of cement.

Initial setting time and Final setting time of cement.

Specific gravity and soundness of cement.

Compressive strength of cement.

2. Tests on Fine Aggregates

Grading and fineness modulus of Fine aggregate by sieve analysis.

Specific gravity of fine aggregate

Water absorption and Bulking of sand.

3. Tests on Coarse Aggregates

Grading of Coarse aggregate by sieve analysis.

Specific gravity of coarse aggregate

Water absorption of Coarse aggregates

4.Tests on fresh Concrete

Workability of concrete by compaction factor method

Workability of concrete by slump test

Workability of concrete by Vee-bee test.

5.Tests on Hardened Concrete

Compressive strength of cement concrete and Modulus of rupture

Young's Modulus and Poisson's Ratio

Split tensile strength of concrete.

Non-Destructive testing on concrete (for demonstration)

RU FECHMOLOGICAL

JAWAHARLAL NEHRU TECHNOLOGICAL UNIVERSITY KAKINADA

KAKINADA - 533 003, Andhra Pradesh, India

CIVIL ENGINEERING (R23- IInd COURSE STRUCTURE & SYLLABUS)

II Year II Semester

L	T	P	C
0	0	3	1.5

ENGINEERING GEOLOGY LABORATORY

Course Learning Objectives:

The objective of this course is:

- To identify the Megascopic types of Ore minerals & Rock forming minerals.
- To identify the Megascopic types of Igneous, Sedimentary, Metamorphic rocks.
- To identify the topography of the site & material selection

Course Outcomes:

Upon the successful completion of this course, the students will be able to:

- 1. Identify Megascopic minerals & their properties.
- 2. Identify Megascopic rocks & their properties.
- 3. Identify the site parameters such as contour, slope & aspect for topography.
- 4. Know the occurrence of materials using the strike & dip problems.

Course Articulation Matrix:

	Prog	ram (Outco		Program Specific Outcomes									
	PO1	PO2	PO3	PO4	PO5	PO6	PO7	PO8	PO9	PO 10	PO 11	PO 12	PSO 1	PSO 2
CO1	1	1	_	_	_	-	_	-	_	-	-	-	-	-
CO2	1	1	-	-	_	_	-	-	-	-	-	-	-	-
CO3	1	1	1	-	_	_	_	-	_	1	1	-	1	1
CO4	1	-	_	_	_	_	_	-	_	_	-	-	-	-

LIST OF EXPERIMENTS

- 1. Physical properties of minerals: Mega-scopic identification of
 - a. Rock forming minerals Quartz group, Feldspar group, Garnet group, Mica group & Talc, Chlorite, Olivine, Kyanite, Asbestos, Tourmelene, Calcite, Gypsum, etc...
 - b. Ore forming minerals Magnetite, Hematite, Pyrite, Pyralusite, Graphite, Chromite, etc...
- 2. Megascopic description and identification of rocks.
 - a) Igneous rocks Types of Granite, Pegmatite, Gabbro, Dolerite, Syenite, Granite Poryphery, Basalt, etc.
 - b) Sedimentary rocks Sand stone, Ferrugineous sand stone, Lime stone, Shale, Laterite, Conglamorate, etc.
 - c) Metamorphic rocks Biotite Granite Gneiss, Slate, Muscovite &Biotiteschist, Marble, Khondalite, etc.

WHAT TECHNOLOGICAL TO THE TECH

JAWAHARLAL NEHRU TECHNOLOGICAL UNIVERSITY KAKINADA

KAKINADA - 533 003, Andhra Pradesh, India

CIVIL ENGINEERING (R23- IInd COURSE STRUCTURE & SYLLABUS)

- 3. Interpretation and drawing of sections for geological maps showing tilted beds, faults, unconformities etc.
- 4. Simple Structural Geology problems.
- 5. Bore hole data.
- 6. Strength of the rock using laboratory tests.
- 7. Field work To identify Minerals, Rocks, Geomorphology& Structural Geology.

LAB EXAMINATION PATTERN:

- 1. Description and identification of FOUR minerals
- 2. Description and identification of FOUR (including igneous, sedimentary and metamorphic rocks)
- 3. ONE Question on Interpretation of a Geological map along with a geological section.
- 4. TWO Questions on Simple strike and Dip problems.
- 5. Bore hole problems.
- 6. Project report on geology.

REFERENCES:

- 1. 'Applied Engineering Geology Practicals' by M T Mauthesha Reddy, New Age International Publishers, 2nd Edition.
- 2. 'Foundations of Engineering Geology' by Tony Waltham, Spon Press, 3rd edition, 2009.



KAKINADA - 533 003, Andhra Pradesh, India

CIVIL ENGINEERING (R23- IInd COURSE STRUCTURE & SYLLABUS)

II Year II Semester

L	T	P	C
3	0	0	3

REMOTE SENSING AND GIS

Course Learning Objectives:

The course is designed to

- Introduce the basic principles of Remote Sensing and GIS techniques and its application to Civil Engineering.
- Learn various types of sensors and platforms and understand the principles of spatial analysis techniques in GIS.
- Introduce GIS software to understand the process of digitization, creation of thematic map from toposheets and maps.

Course outcomes

At the end of the course the student will be able to

- 1. Acquire knowledge about concepts of remote sensing, sensors and their characteristics.
- 2. familiarize with data models and data structures to introduce various Raster and Vector Analysis capabilities in GIS.
- 3. digitize and create thematic map and extract important features to calculate geometry.
- 4. perform surface analysis over Contour to develop digital elevation model.
- 5. use GIS software to perform simple analysis in water resources and transportation engineering.

Course Articulation Matrix:

	P	P	P	P	P	P	P	P	P	P	P	P	PS	PS	PS
	O	O	O	O	O	O	O	O	O	O	O	O	0	0	0
	1	2	3	4	5	6	7	8	9	10	11	12	1	2	3
CO.	2		1	1			2					2	1		1
CO. 2	2		1	1			2					2	1		1
CO. 3	1	2	2	1	2	2	3		2	2	1	3	1		2
CO. 4	1	2	2	1	2	2	3		2	2	1	3	2		2
CO. 5	1	2	2	1	2	2	3		2	2	1	3	2		2

1- Slightly; 2- Moderately; 3- Substantially

SYLLABUS:

UNIT – I

Introduction to Remote sensing: History of Remote Sensing, Electromagnetic Radiation,



KAKINADA - 533 003, Andhra Pradesh, India

CIVIL ENGINEERING (R23- IInd COURSE STRUCTURE & SYLLABUS)

Electromagnetic Spectrum, Energy Interaction with Atmosphere, Energy Interaction with the Earth Surfaces - Characteristics of Remote Sensing Systems, Sensor Resolutions, Advantages & Limitations - Platforms: Types of Sensors, Airborne Remote Sensing, Spaceborne Remote Sensing - IRS, LANDSAT, SPOT & Recent satellite.

UNIT - II

Digital Image analysis: Digital Image Characteristics, Digital Image Data Formats, Band Interleaved by Pixel (BIP), Band Interleaved by Line (BIL), Band Sequential (BSQ) - Visual Interpretation Elements, Preprocessing, Enhancement, Classification, Supervised classification, Unsupervised classification.

UNIT - III

Introduction to Geographic Information System: Principles, Components and Applications of GIS - Map projections, Spatial Data Structures, Raster and Vector Data Formats, Data Inputs, Data Manipulation, Data Retrieval, Data Analysis - Spatial data analysis: Overlay Function-Vector Overlay Operations, Raster Overlay Operations, Arithmetic Operators, Comparison and Logical Operators, Conditional Expressions - Network Analysis: Components of network, Transportation network - Optimum path analysis.

TEXT BOOKS:

- 1. BasudebBhatta (2021). 'Remote sensing and GIS', 3rdedn., Oxford University Press.
- 2. S. Kumar, (2016) 'Basics of Remote sensing & GIS', Laxmi Publications.
- 3. Lillesand, T.M, R.W. Kiefer and J.W. Chipman (2022) 'Remote Sensing and Image Interpretation', 7thedn., Wiley India Pvt. Ltd.
- 4. Demers, M.N, (2013) 'Fundamentals of Geographic Information Systems', 4thedn., Wiley India Pvt. Ltd.

List of Experiments:

- Expt. 1: Georeferencing a Toposheet or Map
- Expt. 2 : Digitization and Attribute table creation.
- Expt. 3: Creation of Thematic Map
- Expt. 4 : Calculation of Feature geometry Length, Area & Perimeter.
- Expt. 5 : Contour map developing TIN & DEM from Contour.
- Expt. 6: Stream network Stream ordering map.
- Expt. 7: Watershed calculate Hydro-geomorphological parameters.
- Expt. 8: Transportation Network Map Route analysis.

GIS SOFTWARE: QGIS / ArcGIS

Textbook for Practical

- 1. QGIS User Guide
- 2. ArcGIS User Manual by ESRI

REFERENCES:

TAKINADA AMERICAN

JAWAHARLAL NEHRU TECHNOLOGICAL UNIVERSITY KAKINADA

KAKINADA - 533 003, Andhra Pradesh, India

CIVIL ENGINEERING (R23- IInd COURSE STRUCTURE & SYLLABUS)

- 1. Schowengerdt, R. A (2006) 'Remote Sensing', Elsevier publishers.
- 2. Burrough P A and R.A. McDonnell, (1998) 'Principals of Geographical Information Systems', Oxford University Press.
- 3. George Joseph (2013) 'Fundamentals of Remote Sensing', Universities Press.

Web references:

1. https://nptel.ac.in/courses/10510319



KAKINADA - 533 003, Andhra Pradesh, India

CIVIL ENGINEERING (R23- IInd COURSE STRUCTURE & SYLLABUS)

II Year II Semester

L	T	P	C
1	0	2	2

DESIGN THINKING & INNOVATION

Course Objectives: The objectives of the course are to

- Bring awareness on innovative design and new product development.
- Explain the basics of design thinking.
- Familiarize the role of reverse engineering in product development.
- Train how to identify the needs of society and convert into demand.
- Introduce product planning and product development process.

UNIT – I Introduction to Design Thinking

Introduction to elements and principles of Design, basics of design-dot, line, shape, form as fundamental design components. Principles of design. Introduction to design thinking, history of Design Thinking, New materials in Industry.

UNIT - II Design Thinking Process

Design thinking process (empathize, analyze, idea & prototype), implementing the process in driving inventions, design thinking in social innovations. Tools of design thinking - person, costumer, journey map, brainstorming, product development

Activity: Every student presents their idea in three minutes, Every student can present design process in the form of flow diagram or flow chart etc. Every student should explain about product development.

UNIT - III Innovation

Art of innovation, Difference between innovation and creativity, role of creativity and innovation in organizations. Creativity to Innovation. Teams for innovation, Measuring the impact and value of creativity.

Activity: Debate on innovation and creativity, Flow and planning from idea to innovation, Debate on value-based innovation.

UNIT - IV Product Design

Problem formation, introduction to product design, Product strategies, Product value, Product planning, product specifications. Innovation towards product design Case studies.

Activity: Importance of modeling, how to set specifications, Explaining their own product design.

UNIT – V Design Thinking in Business Processes

Design Thinking applied in Business & Strategic Innovation, Design Thinking principles that redefine business – Business challenges: Growth, Predictability, Change, Maintaining Relevance, Extreme competition, Standardization. Design thinking to meet corporate needs. Design thinking for Startups. Defining and testing Business Models and Business Cases. Developing & testing prototypes.

Activity: How to market our own product, about maintenance, Reliability and plan for startup.

Textbooks:

- 1. Tim Brown, Change by design, 1/e, Harper Bollins, 2009.
- 2. Idris Mootee, Design Thinking for Strategic Innovation, 1/e, Adams Media, 2014.

Reference Books:

HEHRU TECHNOLOGICAL THE PROPERTY OF THE PROPER

JAWAHARLAL NEHRU TECHNOLOGICAL UNIVERSITY KAKINADA

KAKINADA - 533 003, Andhra Pradesh, India

CIVIL ENGINEERING (R23- IInd COURSE STRUCTURE & SYLLABUS)

- 1. David Lee, Design Thinking in the Classroom, Ulysses press, 2018.
- 2. Shrrutin N Shetty, Design the Future, 1/e, Norton Press, 2018.
- 3. William lidwell, Kritinaholden, &Jill butter, Universal principles of design, 2/e, Rockport Publishers, 2010.
- 4. Chesbrough.H, The era of open innovation, 2003.

Online Learning Resources:

- https://nptel.ac.in/courses/110/106/110106124/
- https://nptel.ac.in/courses/109/104/109104109/
- https://swayam.gov.in/nd1 noc19 mg60/preview
- https://onlinecourses.nptel.ac.in/noc22 de16/preview

Course Outcomes:

COs	Statements	Blooms Level
CO1	Define the concepts related to design thinking.	L1
CO2	Explain the fundamentals of Design Thinking and innovation.	L2
СОЗ	Apply the design thinking techniques for solving problems in various sectors.	L3
CO4	Analyse to work in a multidisciplinary environment.	L4
CO5	Evaluate the value of creativity.	L5